

## Research Journal of Pharmaceutical, Biological and Chemical Sciences

# Speech Analysis for Gender and Emotion Classification Using Classifier Techinique.

### K Charan<sup>1</sup>\*, N Anusha<sup>2</sup>, and J Sai Sumanth<sup>3</sup>

Research Scholar, Department of Computer Science and Engineering, Sathyabama University

#### ABSTRACT

In this paper, two different methods for classification of gender and emotion recognition in the speech wave sequence is presented. Some of the voice frequency wave notes are manually placed to the gender benchmarks classification, at the first block the speech of the voice is examined. The fundamental frequency is used as the feature for gender recognition with SVM (Support Vector Machine) classifier algorithm. As in the present day the speech processing is having a very large range of applications in many different fields like the bio metrics, artificial intelligence and human and computer interaction etc. The proposed system allows the person's emotion state through audio signals. It is aimed to improve the intelligent interaction among humans and computer more effectively. This system has the ability to recognize the six different emotions like (happiness, sadness, fear, boredom, angry and disgust). This is composed of two algorithms SVM, ICA (Independent Component Analysis). In this the SVM is used for the classification of the gender recognition and the FSVM (Fuzzy Support Vector Machine) is to be used for the classification of the different types of emotions. The final result shows the feature selection of the perfect classification of the voice based emotion recognition system and allows the reducing of the existing features.

**Keywords:** Feeling acknowledgment, Emotion recognition, Gender recognition, posture invariance, Support vector Machine, lexicon learning, human computer interaction



\*Corresponding author

2016



#### INTRODUCTION

As of late there has been developing enthusiasm to improve Human-PC connection implies PCs ought to associate with the people in everyday life .In this setting recognized individuals lively state and giving suitable input might assume by a wave part [1]. As an outcome, feeling acknowledgment speaks to a unique exploration territory in both industry and scholarly field. Typically feeling acknowledgment taking into account facial or voice highlights. This paper proposes an answer, for intended to be utilized in a PDA (Personal Digital Assistant) Environment ready to catch passionate condition of a man beginning from enlistment of discourse signs in the encompassing acquired by cell phones, for example, smartphones [2].

This paper shows the usage of a voice-based feeling location framework which is suitable to perceive six feelings (outrage, nausea, dread, joy, bitterness, and shock) as generally utilized for feeling acknowledgment. Specific consideration is additionally saved to the assessment of the framework ability to perceive the single feeling with and without Gender acknowledgment (GR); .The arrangement errand for discourse signs is finished by utilizing Support Vector Machine (SVM) approach.

The primary commitments of this paper concern: i) a framework ready to perceive individuals feelings made out of two sub-frameworks, Gender Recognition (GR) and Emotion Recognition (ER); sexual orientation acknowledgment calculation, in view of pitch extraction, and went for giving from the earlier data about the sex of the speaker; SVM-based feeling classifier, which utilizes the sex data as info. Decreased capabilities, got by highlight choice, performed through Principal Component Analysis (PCA), have been explored and connected. Keeping in mind the end goal to prepare and test the specified SVM-based feeling classifier, a generally utilized passionate database called (Interface database ED) has been utilized. Exploratory results show that the proposed system can see the energetic state of a speaker with an exactness level frequently higher than the assessed techniques taken from the writing, without applying any preprocessing on the examined discourse signals. The got results demonstrate additionally that embracing an element determination calculation guarantees great acknowledgment rate levels likewise when a steady diminishment of the utilized components is connected. This allow a solid constraint of the quantity of operations required to distinguish the enthusiastic substance of a specific sound sign.

The acquired results likewise demonstrate a solid reliance of the general framework unwavering quality on the database embraced for preparing and testing stages: the utilization of a reenacted database (i.e., an accumulation of feeling vocal expressions played by performing artists) permits getting a more elevated amount of effectively distinguished feelings. Moreover, the performed tests demonstrate that the SVM-based feeling classifier can be dependably utilized as a part of uses where the ID of a solitary feeling (or feeling classification) versus the various conceivable ones is required, as if there should be an occurrence of frenzy or disturbance discovery.

A posture invariant OF-based spatio-worldly descriptor, which is prepared to vigorously speak to facial feelings notwithstanding when there are a unit head developments while communicating partner degree feeling. The anticipated descriptor is equipped for portraying both the force and progress of facial feelings. A fresh out of the plastic new classifier alluded to as Compelling circulated Learning (ESL) is acquired by adding the ELM mistake term to the objective capacity of the standard conveyed representation to be told a dictionary that is each discriminative and rehabilitative. This consolidated target work (containing each straight and non-direct terms) is determined utilizing a novel methodology called class Particular Coordinating Interest (CSMP). A portion expansion of the higher than system alluded to as Bit ESL (KESL) has furthermore been produced.

#### **RELATED WORK**

Pitch Frequency Estimation technique is employed for gender recognition. Principal element Analysis (PCA) algorithmic rule is employed for feeling recognition. For classification of gender and emotions Support Vector Machine (SVM) is employed.[1] By finding an inadequate representation through a sign over a complete word reference that accomplished to the enhancing of the objective functions includes by two terms.[3]

May – June

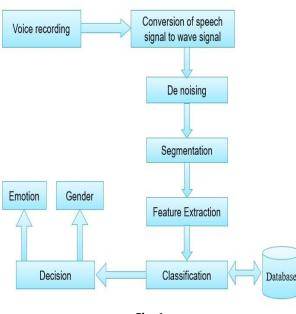
2016



Principal element Analysis (PCA) best serves solely to a smaller quantity of information.[9] This matrix following by twisting framework utilized, in light of deformable models, tracks the network by sequential video outlines after some time, through the outward appearance advances, until a casing that compares to a biggest outward appearance power.[14]The amount of options is the way larger that has amount of samples, by Support Vector Machine (SVM) this is probably going to grant poor performances.[6]The variance matrix is to be evaluated in a correct manner by mistreatment PCA. The present work has to approach is therefore capable to robust classification by a sparse representation of signals. [4]

Freelance element Analysis (ICA) algorithmic rule has to be used for segmentation to have extraction. By this system is to be recognizing the person's emotional through audio signals. [12]Fuzzy Support Vector Machine (FSVM) is to be used for classification of gender and emotions (Happy, Sad, Fear, and Angry). [2]It also distinguishes a single emotion versus from all other possible ones. [5]Produced a hypothetical structure for sign classification with the inadequate representation. The objective function works well in applications where the signals is need to be reconstructed, like coding work and DE noising. [14]

The new structure gives another bits of knowledge into two pivotal issues in voice acknowledgment highlight extraction and vigor to impediment. [7]Our method learns class-specific feature sub-dictionaries and same pattern pool. The same pattern pool complements the representation of voice over the data. [16]This system is composed of two subsystems namely Emotion recognition (ER) and Gender recognition (GR). For this two subsystems we use support vector machine (SVM) for finding the male and female speaker's emotion recognition.[17]This obtained result also show the features selection adoption assures a satisfying recognition rate and allow reducing the employed features.[13]



#### ARCHITECTURE DIAGRAM

Fig: 1

The Fig: 1 shows the block diagram of the gender and emotion classification. The process begins with a simple and interesting procedure of recording the voice of the independent person whose voice has to be classified. The voice of the person is been recorded with the help of a mic which is connected to the Personal Computer (PC). Then the process is carried to the conversion of the speech signal to the wave signal in order to extract the different features. Then the de-noising of this wave signal will be done, as the voice recorded with the MIC (Micro phone) will be having many other noise disturbances. As this de-noising is been processed and the wave signal of the individual is clear with no disturbances the segmentation of the voice note is done and classified into 600 and 200 blocks as the voice recorded is done in the 800 FPS (Frames Per Second). In this the 200 is the delay of the voice note and 600 is the main frame which the system is been used to extract the features and classify the gender and emotion.

May - June

2016

RJPBCS

7(3)



With the help of the data stored in the database, classification of gender is performed and the decision report will be given as whether the gender is male or female and then the emotion after the gender is classified.

#### FLOW DIAGRAM

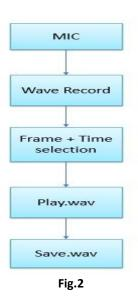
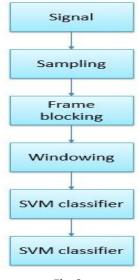


Fig: 2 shows the flow diagram of the gender and emotion classification. Taking the voice of particular person whose voice needs to be classified. The voice of the person is usually recorded with the help of a microphone (MIC). The conversion of speech signal to the wave signal is carried out so as to concentrate the distinctive aspects. The actual division of the voice note is done and classified in 600 and also 200 blocks. As voice recorded is done in the 800 FPS. In this the 200 could be the delay from the voice wave and 600 could be the main body. This process is performed for the time selection delay. The sound wave is saved in the file name.wav file.





The signal is then classified into different modules. Sampling is that the reduction of endless signal to a separate signal. Changing the sound wave (a continuous signal) to a sequence of samples (a discrete-time signal) he Frame block is changing the stream of sound sign into set of casings and broke down severally. Every piece can contain 256 specimens with neighboring edges are isolated by 128 samples. In this stride the persistent discourse sign is made into edges of N tests, with contiguous edges being isolated by (M <N). In this window the record is part into modest information sets and kept in arrangement of edges. This exaggerating

May - June

2016

RJPBCS

7(3)



window is utilized in highlight extraction. As the utilization of a nonlinear bolster vector classifier to segregate the arranged classes. The SVM classifier can work with the pitch of the recurrence. Once neighboring casings are covered, the fleeting attributes of sound substance might be taken into thought inside of the training strategy. The sound substance might be separated into the different classes regarding the outlined bolster vector classifier. Finally the classification is done on the output is visualized.

#### Proposed work

Independent Component Analysis (ICA) algorithm is to be used for segmentation and feature extraction. Fuzzy Support Vector Machine (FSVM) is to be used for the classification of gender and emotions (Happy, Sad, Fear, and Angry).

The project is done by using this modules.

#### SAMPLING

In signal process, sampling is that the reduction of endless signal to a separate signal. Changing the sound wave (a continuous signal) to a sequence of samples (a discrete-time signal). The frequency or rate, fs, is that the average range of samples obtained in one second (samples per second), so fs = 1/T. When it's important to catch sound covering the complete 20–20,000 Hz shift of human hearing,[ like once recording music or numerous sorts of acoustic occasions, sound waveforms are typically examined at forty four.1 kHz (CD), 48 kHz, 88.2 kHz, or 96 kHz.

#### FRAME /BLOCKING

Frame block is changing the stream of sound sign into set of casings and dissected severally. The first vector of inspected qualities will be surrounded into covering blocks. Every square can contain 256 examples with contiguous casings are isolated by 128 specimens. This will yield at least fifty the concerns overlap to confirm that each one sampled values are accounted for inside a minimum of 2 blocks. Two hundred and fifty six was picked so every square is sixteen Ms. In this stride the ceaseless discourse sign is made into casings of N tests, with adjoining edges being isolated by (M < N).

#### WINDOWING

In the window operation, the enormous learning information document PC record is part into little information sets and keep in arrangement of frames. Whereas isolating the sign into edges, some of the data document sign could likewise be spasmodic at the edges of the each edge. So a decreased window is connected to everybody. The exaggerating window is utilized to reduce the otherworldly keep running inside of the info document signal. The broadly utilized window is rectangular window, it's the main window. In any case, this window will bring about a few issues, be that as it may, as a consequence of it abruptly cuts off sign at its limits. These discontinuities produce issues after we do investigation. Thusly it's important to continue through to the end of the essential and in this manner the last focuses inside of the edge. Consequently, the exaggerating window is utilized in highlight extraction.

#### SVM CLASSIFIER

We utilize a nonlinear bolster vector classifier to separate the various classes. SVM classifier can work with the pitch of the frequency. Classification parameters are computed abuse bolster vector machine learning. The instructing technique Investigates sound drilling learning to seek out a best on account of group sound casings into their few classifications. The instructing information should be sufficient to be measurably vital. The drilling information is partitioned into altered length and covering frames. Once neighboring edges are covered, the worldly qualities of sound substance might be taken into thought inside of the honing method. Options like LPC, LPCC and MFCC are computed for each frame. The bolster vector machine learning algorithmic project is connected to supply the great fiction parameters per figured choices. The determined grouping parameters are acclimated order sound learning. The sound substance might be segregated into the various classes regarding the planned bolster vector classifier.

May – June

2016

RJPBCS

7(3)



#### CONCLUSION

In this paper, it has been anticipated an extraordinary characterization topic called ICA (Independent Component Analysis) that is competent to recognize this emotional state of any person starting from audio signals recording. It consolidates properties of Gender Recognition (GR) and Emotion Recognition (ER). Furthermore, we tend to extend one of a kind descriptor for emotion discovery. We've performed concentrated trials of different pitch frequency on impulsive and acted feeling databases to match the viability of the participated element's classification. Previously it has been implemented by Pitch Frequency Estimation Method (PFEM) then by both Support Vector Machines FSVM and SSVM. These only shows the output of GR system. Our outcomes plainly exhibits the consistency of the proposed emotions classification framework. The analysis of the performance shows the accuracy imperatives of the adopted emotions in terms of recognition rate. This grasps the strategy percentage for every correctly recognized emotion manner. This system increases the overall emotion recognition accuracy to 96.3%. As the idea to streamline a few parameters. Besides, there is still a larger than usual territory for development inside of the acknowledgment precision when adapting to common or unconstrained emotions. Conceivable approaches to improve the anticipated emotion classification system include: (i) evaluation of the system performance by grouping the considered emotions in bigger sets (i.e., negative (vs) positive emotions), (ii) evaluation of different classification algorithms; (iii) implementation and related performance investigation of the proposed system on mobile devices and implementation and related performance investigation of the proposed system on mobile devices.

#### **VI. REFERENCES**

- [1] K. Huang and S. Aviyente, "Sparse representation for signal Classification," in *Proc. Adv. NIPS*, 2006, pp. 609–616.
- [2] J. Wright, A. Y. Yang, A. Ganesh, S. S. Sastry, and Y. Ma, "Robust face Recognition via sparse representation," *IEEE Trans. Pattern Anal. Mach Intell.*, vol. 31, no. 2, pp. 210–227, Feb. 2009.
- [3] H. Kim, S. U. Jung, and M. J. Chung, "Extension of cascaded simple Feature based face detection to facial expression recognition," *Pattern Recognit. Lett.*, vol. 29, no. 11, pp. 1621–1631, 2008.
- [4] W. Gu, C. Xiang, Y. V. Venkatesh, D. Huang, and H. Lin, "Facial Expression recognition using radial encoding of local Gabor features And classifier synthesis," *Pattern Recognit.*, vol. 45, no. 1, pp. 80–91, 2012.
- [5] T. Wehrle, S. Kaiser, S. Schmidt, and K. R. Scherer, "Studying the dynamics of emotional expression using synthesized facial muscle movements," *J. Personality Soc. Psychol.*, vol. 78, no. 1, pp. 105–119, 2000.
- [6] P. S. Aleksic and A. K. Katsaggelos, "Automatic facial expression recognition using facial animation parameters and multistream HMMs," *IEEE Trans. Inf. Forensics Security*, vol. 1, no. 1, pp. 3–11, Mar. 2006.
- [7] Y. Zhang and Q. Ji, "Active and dynamic information fusion for facial expression understanding from image sequences," *IEEE Trans. Pattern Anal. Mach. Intell.*, vol. 27, no. 5, pp. 699–714, May 2005.
- [8] Kotsia and I. Pitas, "Facial expression recognition in image sequences using geometric deformation features and support vector machines," *IEEE Trans. Image Process.*, vol. 16, no. 1, pp. 172–187, Jan. 2007.
- [9] Zhao and M. Pietikainen, "Dynamic texture recognition using local binary patterns with an application to facial expressions," *IEEE Trans. Pattern Anal. Mach. Intell.*, vol. 29, no. 6, pp. 915–928, Jun. 2007.
- [10] T. Wu, S. Fu, and G. Yang, "Survey of the facial expression recognition research," in *Advances in Brain Inspired Cognitive Systems*, vol. 7366. Berlin, Germany: Springer-Verlag, 2012, pp. 392–402.
- [11] O. Rudovic, M. Pantic, and I. Patras, "Coupled Gaussian processes for pose-invariant facial expression recognition," *IEEE Trans. Pattern Anal. Mach. Intell.*, vol. 35, no. 6, pp. 1357–1369, Jun. 2013.
- [12] W. Zheng, H. Tang, Z. Lin, and T. S. Huang, "Emotion recognition from arbitrary view facial images," in Proc. 11th ECCV, vol. 6316. 2010, pp. 490–503.
- [13] S. Kumano, K. Otsuka, J. Yamato, E. Maeda, and Y. Sato, "Pose-invariant facial expression recognition using variable-intensity templates," *Int. J. Comput. Vis.*, vol. 83, no. 2, pp. 178–194, 2009.
- [14] Sänchez, J. V. Ruiz, A. B. Moreno, A. S. Montemayor, J. Hernändez, and J. J. Pantrigo, "Differential optical flow applied to automatic facial expression recognition," *Neurocomputing*, vol. 74, no. 8, pp. 1272–1282, 2011.
- [15] R. Niese, A. Al-Hamadi, A. Farag, H. Neumann, and B. Michaelis, "Facial expression recognition based on geometric and optical flow features in colour image sequences," *IET Comput. Vis.*, vol. 6, no. 2, pp. 79–89, Mar. 2012.c

May – June

2016

7(3)



- [16] Ramirez, P. Sprechmann, and G. Sapiro, "Classification and clustering via dictionary learning with structured incoherence and shared features," in *Proc. IEEE Conf. CVPR*, Jun. 2010, pp. 3501–3508.
- [17] D. Wang and S. Kong, "A classification-oriented dictionary learning model: Explicitly learning the particularity and commonality across categories," *Pattern Recognit.*, vol. 47, no. 2, pp. 885–898, 2014.
- [18] J. Mairal, F. Bach, and J. Ponce, "Task-driven dictionary learning," *IEEE Trans. Pattern Anal. Mach. Intell.*, vol. 34, no. 4, pp. 791–804, Apr. 2012.
- [19] Q. Zhang and B. Li, "Discriminative K-SVD for dictionary learning in face recognition," in *Proc. IEEE Conf. CVPR*, Jun. 2010, pp. 2691–2698.
- [20] Z. Jiang, Z. Lin, and L. S. Davis, "Label consistent K-SVD: Learning a discriminative dictionary for recognition," *IEEE Trans. Pattern Anal. Mach. Intell.*, vol. 35, no. 11, pp. 2651–2664, Nov. 2013.

7(3)